

NL8.4FT Tropical Compressor R134a 220-240V 50Hz

General

| Code number | 105G6041 |
|-----------------------|---------------|
| Approvals | EN 60335-2-34 |
| Compressors on pallet | 80 |

Application

| Application | LE | BP . | |
|--|----|------------|----|
| Frequency | Hz | 50 | 60 |
| Evaporating temperature | °C | -35 to -10 | _ |
| Voltage range | V | 187 - 254 | _ |
| Max. condensing temperature continuous (short) | °C | 60 (70) | _ |
| Max. winding temperature continuous (short) | °C | 125 (135) | _ |

Cooling requirements

| Frequency | Hz | 50 | | | | | |
|-------------|----|-----|-----|-----|-----|-----|-----|
| Application | | LBP | MBP | HBP | LBP | MBP | HBP |
| 32°C | | S | _ | _ | _ | _ | _ |
| 38°C | | 0 | _ | _ | _ | _ | _ |
| 43°C | | 0 | _ | _ | _ | _ | _ |

Remarks on application: In capillary tube systems where non-equalized pressures may occur at compressor start, or in areas with short power supply drop-outs, a starting capacitor can be used for ensuring a successful start (CSIR)

Approvals Barcode on white background Yellow background Country of origin or manufacturer SECOP R134a SUCTION R134a SUCTION Approvals Serial number 105G 6041 Made by Secop

S = Static cooling normally sufficient

= Oil cooling

F₁ = Fan cooling 1.5 m/s (compressor compartment temperature equal to ambient temperature)

F₂ = Fan cooling 3.0 m/s necessary

SG = Suction gas cooling normally sufficent

= not applicable in this area

Motor

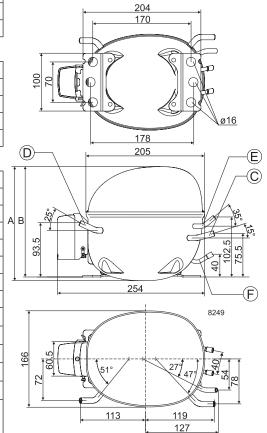
| Motor type | | RSIR | /CSIR |
|---|---|------|-------|
| LRA (rated after 4 sec. UL984), HST LST | Α | 9.4 | 7.5 |
| Cut in Current, HST LST | Α | 9.4 | 11.6 |
| Resistance, main start winding (25°C) | Ω | 10.6 | 18.1 |

Design

| Displacement | cm ³ | 8.35 |
|-------------------------------------|-----------------|------|
| Oil quantity (type) | cm ³ | 270 |
| Maximum refrigerant charge | g | 400 |
| Free gas volume in compressor | cm ³ | 2230 |
| Weight without electrical equipment | kg | 9.6 |

Dimensions

| Height | mm | A 190 |
|----------------------|--------------------------|---------------------------|
| | | B 184 |
| | | B1 – |
| | | B2 – |
| Suction connector | location/I.D. mm angle | C 6.5 15° |
| | material comment | Cu-plated steel Al caps |
| Process connector | location/I.D. mm angle | D 6.5 25° |
| | material comment | Cu-plated steel Al caps |
| Discharge connector | location/I.D. mm angle | E 5.0 35° |
| | material comment | Cu-plated steel Al caps |
| Oil cooler connector | location/I.D. mm angle | F 5.0 35° |
| | material comment | Copper Rubber caps |
| Connector tolerance | I.D. mm | ±0.09, on 5.0 +0.12/+0.20 |
| Remarks: | | |

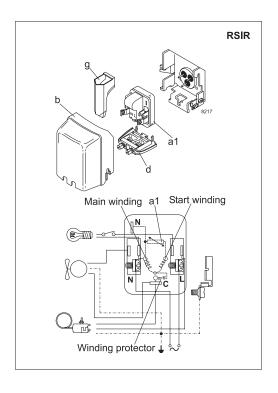


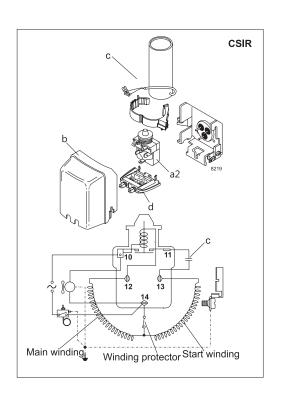
EN 12900 Household (CECOMAF) 220V, 50Hz, 2W PTC consumption incl., static cooling

| Evap. temp in °C | -45 | -40 | -35 | -30 | -25 | -23.3 | -20 | -15 | -10 | -6.7 | -5 | 0 | 5 | 7.2 | 10 | 15 | 20 |
|--------------------|-----|-----|------|------|------|-------|------|------|------|------|----|---|---|-----|----|----|----|
| Capacity in W | | | 87 | 120 | 162 | 178 | 213 | 275 | 350 | | | | | | | | |
| Power cons. in W | | | 127 | 146 | 169 | 178 | 195 | 223 | 252 | | | | | | | | |
| Current cons. in A | | | 1.18 | 1.22 | 1.28 | 1.30 | 1.36 | 1.45 | 1.55 | | | | | | | | |
| COP in W/W | | | 0.69 | 0.82 | 0.95 | 1.00 | 1.09 | 1.24 | 1.39 | | | | | | | | |

| ASHRAE LBP | 220V, 50Hz, 2W PTC consumption incl., | static cooling |
|------------|---------------------------------------|----------------|
|------------|---------------------------------------|----------------|

| Evap. temp in °C | -45 | -40 | -35 | -30 | -25 | -23.3 | -20 | -15 | -10 | -6.7 | -5 | 0 | 5 | 7.2 | 10 | 15 | 20 |
|--------------------|-----|-----|------|------|------|-------|------|------|------|------|----|---|---|-----|----|----|----|
| Capacity in W | | | 107 | 148 | 199 | 219 | 262 | 339 | 432 | | | | | | | | |
| Power cons. in W | | | 127 | 146 | 169 | 178 | 195 | 223 | 252 | | | | | | | | |
| Current cons. in A | | | 1.18 | 1.22 | 1.28 | 1.30 | 1.36 | 1.45 | 1.55 | | | | | | | | |
| COP in W/W | | | 0.84 | 1.01 | 1.17 | 1.23 | 1.34 | 1.52 | 1.72 | | | | | | | | |





| Accessories for | NL8.4FT | Figure | Code number |
|-------------------------|-------------------------|--------|-------------|
| PTC starting device | 6.3 mm spade connectors | -4 | 103N0011 |
| | 4.8 mm spade connectors | a1 | 103N0018 |
| Starting relay | 6.3 mm spade connectors | a2 | 117U6001 |
| Start capacitor 80 µF | 6.3 mm spade connectors | С | 117U5015 |
| Cover | | b | 103N2010 |
| Cord relief | | d | 103N1010 |
| Protection screen for P | ГС | g | 103N0476 |

| Test conditions | EN 12900/ CECOMAF | ASHRAE |
|-------------------------|----------------------|--------|
| Condensing temperature | 55°C | 54.4°C |
| Ambient temperature | 32°C | 32°C |
| Suction gas temperature | 32°C | 32°C |
| Liquid temperature | no subcooling | 32°C |

| Mounting accessories | | Code number |
|--------------------------|----------|-------------|
| Bolt joint for one comp. | Ø: 16 mm | 118-1917 |
| Bolt joint in quantities | Ø: 16 mm | 118-1918 |
| Snap-on in quantities | Ø: 16 mm | 118-1919 |

Secop accepts no responsibility for possible errors in catalogs, brochures, and other printed material. Secop reserves the right to alter its products without notice. This also applies to products already on order provided that such alterations can be made without subsequential changes being necessary to specifications already agreed. All trademarks in this material are the property of the respective companies. Secop and the Secop logotype are trademarks of Secop GmbH. All rights reserved. www.secop.com