

NL8.4FT Tropical Compressor R134a 220-240V 50Hz

General

Code number	105G6866
Approvals	EN 60335-2-34
Compressors on pallet	80

Application

Application	LE	3P	
Frequency	Hz	50	60
Evaporating temperature	°C	-35 to -10	_
Voltage range	V	187 - 254	_
Max. condensing temperature continuous (short)	°C	60 (70)	_
Max. winding temperature continuous (short)	°C	125 (135)	_

Cooling requirements

Frequency	Hz	50			60			
Application		LBP	МВР	HBP	LBP	MBP	НВР	
32°C		S	_	_	_	_	_	
38°C		0	_	_	_	_	_	
43°C		0	_	_	_	_	_	

Remarks on application: In capillary tube systems where non-equalized pressures may occur at compressor start, or in areas with short power supply drop-outs, a starting capacitor can be used for ensuring a successful start (CSIR)

Application NL8.4FT SECOP Blue stripe SUCTION SUCTION Serial number 105G 6866 Yellow background Country of origin or manufacturer

S = Static cooling normally sufficient

= Oil cooling

F₁ = Fan cooling 1.5 m/s (compressor compartment temperature equal to ambient temperature)

F₂ = Fan cooling 3.0 m/s necessary

SG = Suction gas cooling normally sufficent

= not applicable in this area

Motor

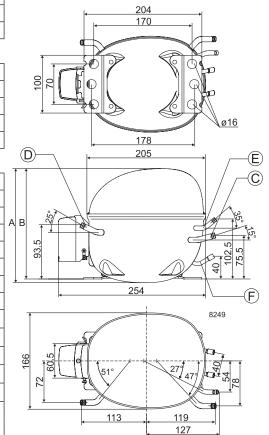
Motor type	RSIR/CSIR					
LRA (rated after 4 sec. UL984), HST LST	Α	9.4	7.5			
Cut in Current, HST LST	Α	9.4	11.6			
Resistance, main start winding (25°C)	Ω	10.6	18.1			

Design

Displacement	cm ³	8.35
Oil quantity (type)	cm ³	270
Maximum refrigerant charge	g	400
Free gas volume in compressor	cm ³	2230
Weight without electrical equipment	kg	9.6

Dimensions

Height	mm	A 190
		B 184
		B1 –
		B2 –
Suction connector	location/I.D. mm angle	C 6.2 15°
	material comment	Cu-plated steel Al cap
Process connector	location/I.D. mm angle	D 6.2 25°
	material comment	Cu-plated steel Al cap
Discharge connector	location/I.D. mm angle	E 5.0 35°
	material comment	Cu-plated steel Al cap
Oil cooler connector	location/I.D. mm angle	F 5.0 35°
	material comment	Copper Rubber cap
Connector tolerance	I.D. mm	±0.09, on 5.0 +0.12/+0.20
Remarks:		

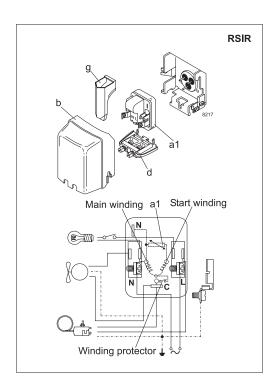


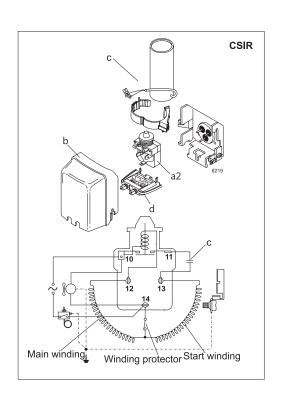
EN 12900 Household (CECOMAF) 220V, 50Hz, 2 W PTC consumption incl., static cooling

Evap. temp in °C	-45	-40	-35	-30	-25	-23.3	-20	-15	-10	-6.7	-5	0	5	7.2	10	15	20
Capacity in W			87	120	162	178	213	275	350								
Power cons. in W			127	146	169	178	195	223	252								
Current cons. in A			1.18	1.22	1.28	1.30	1.36	1.45	1.55								
COP in W/W			0.69	0.82	0.95	1.00	1.09	1.24	1.39								

ASHRAE LBP	220V, 50Hz, 2 W PTC consumption inc	cl., static cooling
------------	-------------------------------------	---------------------

Evap. temp in °C	-45	-40	-35	-30	-25	-23.3	-20	-15	-10	-6.7	-5	0	5	7.2	10	15	20
Capacity in W			107	148	199	219	262	339	432								
Power cons. in W			127	146	169	178	195	223	252								
Current cons. in A			1.18	1.22	1.28	1.30	1.36	1.45	1.55								
COP in W/W			0.84	1.01	1.17	1.23	1.34	1.52	1.72								





Accessories for	NL8.4FT	Figure	Code number
PTC starting device	6.3 mm spade connectors	a1	103N0011
	4.8 mm spade connectors	aı	103N0018
Starting relay	6.3 mm spade connectors	a2	117U6001
Start capacitor 80 µF	6.3 mm spade connectors	С	117U5015
Cover		b	103N2010
Cord relief		d	103N1010
Protection screen for PT	C	g	103N0476

Test conditions	EN 12900/ CECOMAF	ASHRAE
Condensing temperature	55°C	54.4°C
Ambient temperature	32°C	32°C
Suction gas temperature	32°C	32°C
Liquid temperature	no subcooling	32°C

Mounting accessories		Code number
Bolt joint for one comp.	Ø: 16 mm	118-1917
Bolt joint in quantities	Ø: 16 mm	118-1918
Snap-on in quantities	Ø: 16 mm	118-1919

Secop accepts no responsibility for possible errors in catalogs, brochures, and other printed material. Secop reserves the right to alter its products without notice. This also applies to products already on order provided that such alterations can be made without subsequential changes being necessary to specifications already agreed. All trademarks in this material are the property of the respective companies. Secop and the Secop logotype are trademarks of Secop GmbH. All rights reserved. www.secop.com